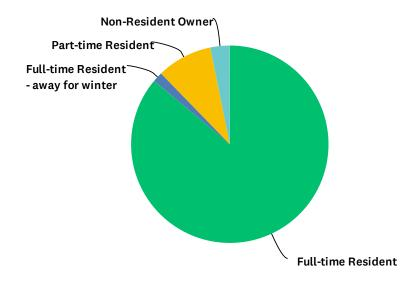
### Q1 What is your residency status?

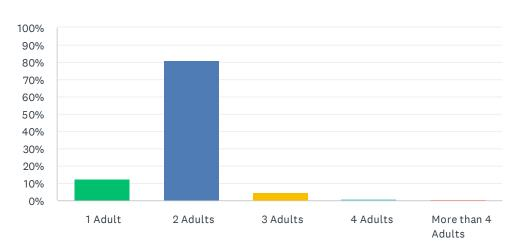
Answered: 1,101 Skipped: 11



| ANSWER CHOICES                       | RESPONSES |       |
|--------------------------------------|-----------|-------|
| Full-time Resident                   | 86.10%    | 948   |
| Full-time Resident - away for winter | 1.63%     | 18    |
| Part-time Resident                   | 9.08%     | 100   |
| Non-Resident Owner                   | 3.18%     | 35    |
| TOTAL                                |           | 1,101 |

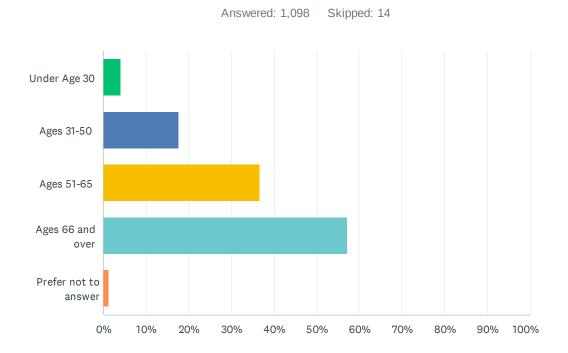
### Q2 How many adults live at this residence?

Answered: 1,094 Skipped: 18



| ANSWER CHOICES     | RESPONSES |       |
|--------------------|-----------|-------|
| 1 Adult            | 12.71%    | 139   |
| 2 Adults           | 81.08%    | 887   |
| 3 Adults           | 4.66%     | 51    |
| 4 Adults           | 1.28%     | 14    |
| More than 4 Adults | 0.27%     | 3     |
| TOTAL              |           | 1,094 |

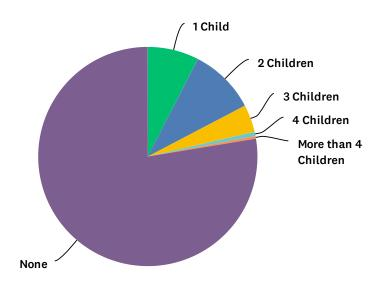
## Q3 What ages are the adults living at this residence? Please check all that apply.



| ANSWER CHOICES           | RESPONSES |     |
|--------------------------|-----------|-----|
| Under Age 30             | 4.01%     | 44  |
| Ages 31-50               | 17.67%    | 194 |
| Ages 51-65               | 36.70%    | 403 |
| Ages 66 and over         | 57.10%    | 627 |
| Prefer not to answer     | 1.18%     | 13  |
| Total Respondents: 1,098 |           |     |

### Q4 How many children live at this residence?

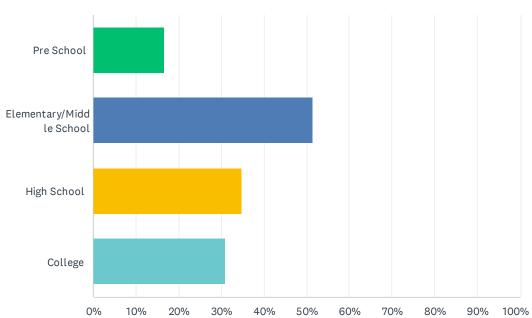
Answered: 1,085 Skipped: 27



| ANSWER CHOICES       | RESPONSES  |
|----------------------|------------|
| 1 Child              | 7.56% 82   |
| 2 Children           | 9.77% 106  |
| 3 Children           | 4.06% 44   |
| 4 Children           | 0.65% 7    |
| More than 4 Children | 0.37% 4    |
| None                 | 77.60% 842 |
| TOTAL                | 1,085      |

## Q5 What ages are the children living at this residence? Please check all that apply.

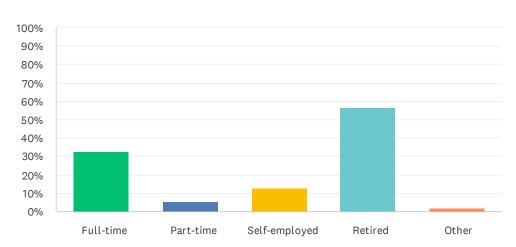




| ANSWER CHOICES           | RESPONSES |     |
|--------------------------|-----------|-----|
| Pre School               | 16.73%    | 41  |
| Elementary/Middle School | 51.43%    | 126 |
| High School              | 34.69%    | 85  |
| College                  | 31.02%    | 76  |
| Total Respondents: 245   |           |     |

#### Q6 What is your current employment status? Please check all that apply.

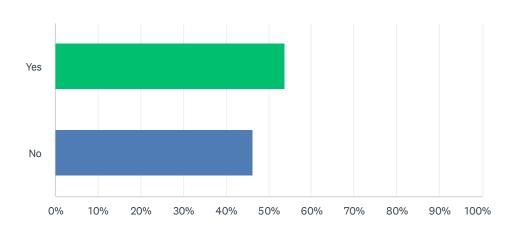
Answered: 1,084 Skipped: 28



| ANSWER CHOICES           | RESPONSES |     |
|--------------------------|-----------|-----|
| Full-time                | 32.56%    | 353 |
| Part-time                | 5.26%     | 57  |
| Self-employed            | 13.01%    | 141 |
| Retired                  | 56.55%    | 613 |
| Other                    | 2.12%     | 23  |
| Total Respondents: 1,084 |           |     |

### Q7 Do you have pets?

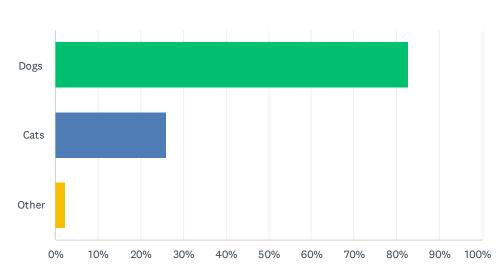
Answered: 1,088 Skipped: 24



| ANSWER CHOICES | RESPONSES  |
|----------------|------------|
| Yes            | 53.77% 585 |
| No             | 46.23% 503 |
| TOTAL          | 1,088      |

### Q8 If you have pets, what kind? Please check all that apply.

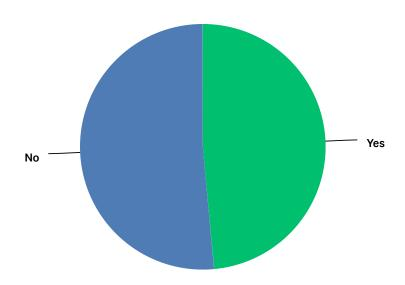




| ANSWER CHOICES         | RESPONSES |     |
|------------------------|-----------|-----|
| Dogs                   | 82.63%    | 490 |
| Cats                   | 25.97%    | 154 |
| Other                  | 2.36%     | 14  |
| Total Respondents: 593 |           |     |

# Q9 In the event of a lost pet, are your pets registered with the COA office so that they can be identified and reunited with your family?

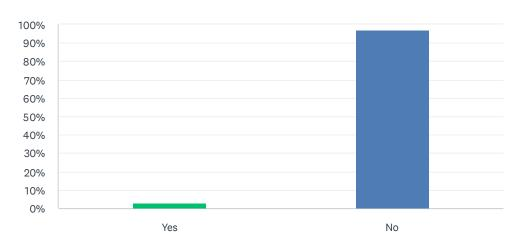
Answered: 614 Skipped: 498



| ANSWER CHOICES | RESPONSES |     |
|----------------|-----------|-----|
| Yes            | 48.53%    | 298 |
| No             | 51.47%    | 316 |
| TOTAL          |           | 614 |

### Q10 Do you own a Street Legal Golf Cart?

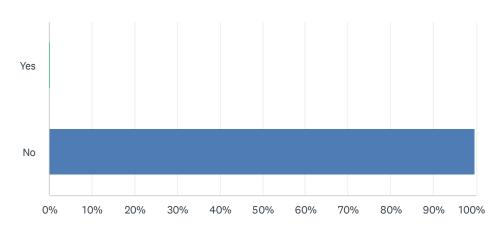
Answered: 1,077 Skipped: 35



| ANSWER CHOICES | RESPONSES |       |
|----------------|-----------|-------|
| Yes            | 2.79%     | 30    |
| No             | 97.21%    | 1,047 |
| TOTAL          |           | 1,077 |

#### Q11 If so, do you own more than one Street Legal Golf Cart?

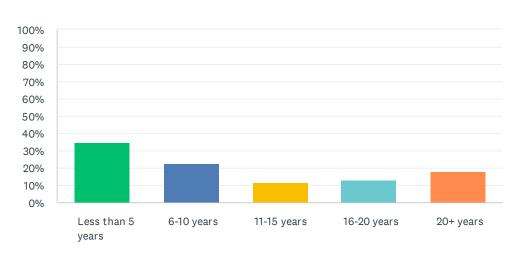




| ANSWER CHOICES | RESPONSES |     |
|----------------|-----------|-----|
| Yes            | 0.21%     | 1   |
| No             | 99.79%    | 477 |
| TOTAL          |           | 478 |

#### Q12 How many years have you lived/owned in Landfall?

Answered: 1,088 Skipped: 24



| ANSWER CHOICES    | RESPONSES |       |
|-------------------|-----------|-------|
| Less than 5 years | 34.74%    | 378   |
| 6-10 years        | 22.43%    | 244   |
| 11-15 years       | 11.58%    | 126   |
| 16-20 years       | 13.33%    | 145   |
| 20+ years         | 17.92%    | 195   |
| TOTAL             |           | 1,088 |

## Q13 Landfall Address

Answered: 1,037 Skipped: 75